



JDV ATTACHMENT SOLENOID VALVE LIMIT SWITCH FILTER REGULATOR











SV Series

SOLENOID VALVE

FEATURES

- Can work without oil.
- Life is long that can work more than ten million times under the condition of laboratory.
- NAMUR type two three links, two five-way swaps.

USE TIPS

Installation can be in horizontal or vertically position.

Try to choose the location of the little vibration.

Takeover

- 1. Before the installation ,it needs blow out pipe impurities with clean compressed air.
- 2. pipeline must be as short as possible between actuator and solenoid valve, that can both save the compressed air and speed up the action time of actuators.

Environment

- 1. The series of valve should avoid using in the following environments.
- 2. Higher than 80 °C or infrared irradiation environment.

Lubrication

This series can lubricate without oil ,but can use anti-rust turbine oil or its equivalent brand.

The lowest operating frequency

Require at least a 30 angel. If this product stored long times, low pressure causes movement difficulties. Please use above 0.5 MPa pressure, and then use the set pressure.



THE ELECTROMAGNETIC COIL PARAMETERS

ORDINARY TYPE COIL PARAMETERS

Rated Voltage		AC110V50HZ	AC220V50HZ	DC12V
		AC110V60HZ	AC220V60HZ	DC24V
The range of permissible voltage		±15%	±15%	±15%
Storting Current	50HZ	25 mA	50 mA	84 mA
Starting Current	60 HZ	30 mA	60 mA	101 mA
Madria a Comment	50 HZ	7 mA	125 mA	22 mA
Working Current	60 HZ	8.4 mA	15 mA	27 mA
Rated Power	50 HZ	7.5 VA	7.5 VA	5W
	60 HZ	8 VA	8 VA	55V
The choice of Voltage range	DC24V;DC48V;AC110V;AC120V;AC220V;AC240V			

Remark:

- 1. the frequency of alternating voltage has 50 hz and 60 hz.
- 2. Please mark out when using 60 hz voltage or else suppling with 50HZ

ORDER NUMBER

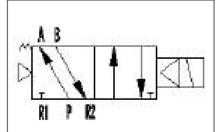
Mode	Acting Type	Switching Method	Voltage	Mounting Type
SV-	3 3/2Way 5 5/2Way	1 Single electric control Return Type 2 Double electric control Detent Type	1 AC 48V 2 AC 110V 3 AC 240V 5 AC 220V 8 DC 24V	N NAMUR

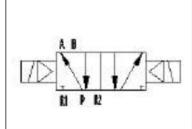
TECHNICAL PARAMETERS

Eversing time (s): <0.05
 Pipe thread: G1/4; G3/8
 Tolerance pressure: 1.4MPa

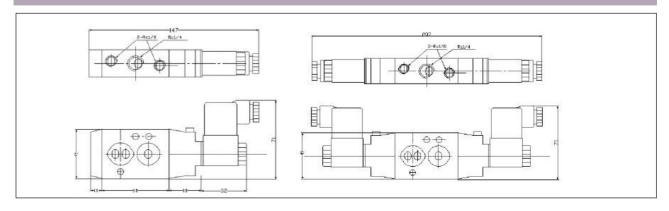
4. Weight (g): Single electric control 310,

Double electric control 480





NAMUR TYPE





SPL Series

LIMIT SWITCH

PRODUCT FEATURES

- Shell with die casting aluminum alloy, the surface with powder static coating, solid and corrosion resistant.
- Valve switch state can be clearly identified by indicator.
- Terminal blocks with reliable 45° tilt designed; on the top of the thread for terminal bolts with a silver-gilt plate; ensure the safely and convenience for wire connection.
- Limit cam installed on the shaft with spline shaft and spring. The limit opening can be easily adjusted without tools.
- The top of stainless steel shaft connecting part and mounting bracket are all up to the NAMUR standard, easy for installation.
- Stadard electrical interface.



SPL-3 Series



SPL-2 Series

OPEN COMPANY OF THE PROPERTY O

SPL-4Series



SPL-5Series

SPL-6Series

TECHNIQUE PARAMETER

Model	SPL-2	Serles	SPL-3 Serles		SPL-4Serles/ SPL-6Serles		SPL-5Serles	
iviodei	Standard	Options	Standard	Options	Standard	Options	Standard	Options
Shell	IP	67	IP	67	IP67/Ex	d II BT6	IP67/Exd II CT6	
Environment temperature	-25°C -85°C							
Electrical	2*1/2NPT	M20*1.5	2*1/2NPT	M20*1.5	2*3/4NPT	RC3/4	2*3/4NPT	RC3/4
interface		RC1/2		RC1/2				
	8		8	9~24	8	9~24	8	9~24
Terminal	Certification standards Stan							
Location hints	Open: Yellow Closed: Red							
	Mechanical switch Mechanical switch Mechanical switch					cal switch		
Micro switch	ficro switch Mechanical switch		Proximity sensor		Proximity sensor		Proximity sensor	
			Magnet sensor Magnet sensor		Magnet sensor			
Potential needle	1k ohm(0-5k ohm,0-10k ohm)							
Current feedback	4~20mA							

MAGNETIC INDUCTION SWITCH

PRODUCT FEATURES

The magnetic induction switch a kind of wire passive switch to control by use of magnetic field signal. As a sensor, permatron uses to perceive the open or closed state. It includes 2-wire and 3-wire .Low- temperature resistance,can be used in-40 environment. Corrosion -resistant , so dynamic with long life. High Performance Security , action without spark.



FEATURE

- Corrosion resistance, long service life.
- High safety performance, Action without spark.

WIRE MAGNET SWICH CAN MEET

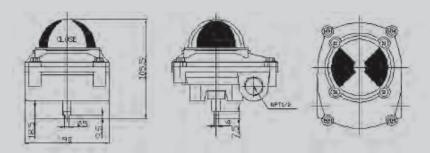
Working voltage	5~240V AC/DC
Working current	0-300Ma
Rated power	10W
Sensor type	Magent
Operating distance	1~6mm
Switching frequency	0~4.8KHZ
Output type	2 wire 2 - wire (3 wire system optional Option: 3 - wire)
Temperature range	-40℃ -85℃

SWITCHING SPECIFICATIONS

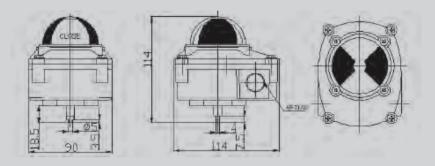
Mechanical switch	Contact arrangement	Standard	Options	Except series	
	DC125V 0.6A, AC250V 16A	2*SPDT	4*SPDT: DC125V 0.6A,AC125V 5A	4*SPDT SPL-2	
Dravimity concer	Voltage range	Operating distance	Factory & model	SPL-2	
Proximity sensor	10~30V DC	5mm	Autonics.PS17-5DNU	SFL-Z	
Proximity sensor	Voltage range	Operating distance	Factory & model	SPL-2	
Proximity sensor	8V DC	2mm	P & F.NJ2-V3-N	SFL-Z	
Magnet sensor	Voltage range	Operating distance	Temperature range	SPL-2	
	5~240V AC/DC	1~6mm	-40℃ ~85	3F L-2	



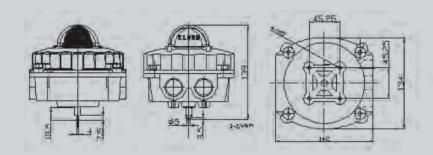
SPL-2 Series



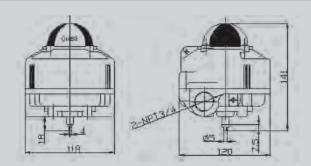
SPL-3 Series



SPL-4Series



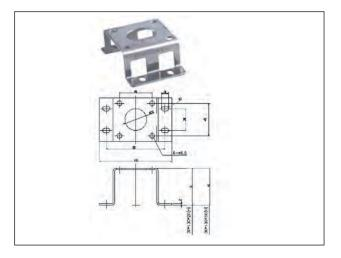
SPL-5series






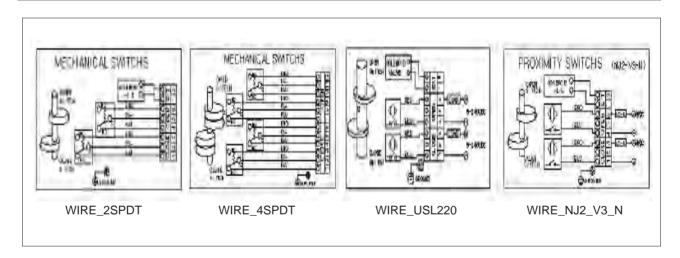


BRACKET





WIRE



ORDERING INFORMATION

SPL-3 1 0

Mode	Enclosure type	Switching type	Options
	2= IP 67	1= Mechanical switch	0=2*SPDT
			2=4*SPDT
	Ingenuity Enclosure		4=2*DPDT
	3= IP 67		5=2*SPDT+ Potentiometer (0~1K Ω)
	Weather proof		6=2*SPDT+ Signal unit (4~20mA)
SPI -	SPL- 4= Exd II BT6,IP67 Explosion proof 5= Exd II BT6,IP67 Explosion proof 6= Exd II CT6,IP67 316 stainless steel Explosion proof	2= Magnet sensor	0= Magnet sensor 2, 3 Standard: 2-Wire
0.2			Option: 3-Wire
			1=NJ2-V3-N (Exia II CT6)
			2=NJ4-12GK-SN (Exia II CT6)
			Ambient temp: -50°C ~100°C
			3=PS17-5DNU 2, 3 Standard: 2-Wire
			Option: 3-Wire



SW Series

FILTER AND REGULATOR

FFATURES

Diaphragm-type structure, with a good pressure regulating performance excellent repeatability and stability.

Full metal outer covering, the material includes two kinds of aluminum alloy and stainless steel. Viny coating, so as with strong corrosion resistance

Featurss with overfilw.

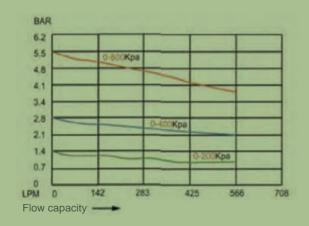
Multiple fitting styles ,conveniently to mount. S-50SS Low-temperatire products, apply to the -40°C enveronment.

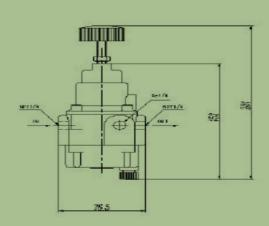


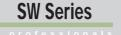
SW-T50

TECHNIQUE PARAMETER

Portsize	G1/4" NPT1/4"	
Ensured pressure resistance	1.5Mpa(15kgf/cm²)	
Maximum supply pressure	1.0Mpa(10kgf/cm²)	
Temperature ranges	-40℃ ~100℃	
Filter precision	5 μ m	
Material	Aluminum alloy	
iviaterial	316 Stainless steel 316	
Flow capacity	600L/min	
Output pressure ranges	0.05Mpa~0.8Mpa(0.5~8kgf/ cm²)	
Valve type	With overflow	









SW Series

FEATURES

SW-20B

SW20BL

Air filter regulator combines by filter and regulator, also named air preddure regulator-filter.

For filter part, it can filter dust,rust and condensate in the compressed air. The filter features new whirlwind blade design, with high water diversion efficiency.Inaddition, it is fitted with a water discharge device.

The relief valve has a balanced-type piston pressure regulating structure features with good stability, high precision and well sensitivity.

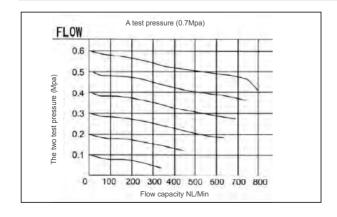
Relief valve can adjust compressed air pressure to a setting pressure and to a steady. When system pressure is higher than setting pressure, the overflow air system can make pressure to stead again.

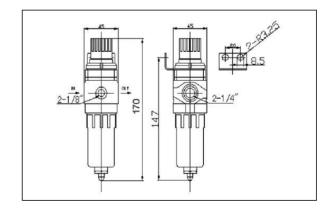
SW20BL is a type with lubricator.



TECHNIQUE PARAMETER

Model	SW-20B
Portsize	G1/4"
Ensured pressure resistance	1.5Mpa(15kgf/cm²)
Maximum supply pressure	1.0Mpa(10kgf/cm²)
Temperature ranges	-20℃ ~85℃
Filter precision	5 μ m
Material	Aluminum alloy
Flow capacity	800L/min
Output pressure ranges	0.05Mpa~0.8Mpa(0.5~8kgf/ cm²)
Valve type	With overflow







SW-30B/40B

SW30BL(40BL)

Air filter regulator combines by filter and regulator , also named air preddure regulator-filter.

For filter part, it can filter dust, rust and condensate in the compressed air. The filter features new whirlwind blade design, with high water diversion efficiency. In addition, it is fitted with a water discharge device.

The relief valve has a balanced-type piston pressure regulating structure features with good stability, high precision and well sensitivity.

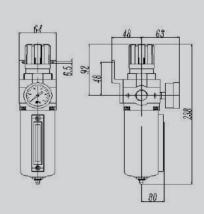
Relief valve can adjust compressed air pressure to a setting pressure and to a steady. When system pressure is higher than setting pressure, the overflow air system can make pressure to stead again.

SW30BL(40BL) is a type with lubricator.



TECHNIQUE PARAMETER

Model	SW-30B	SW-40B
Portsize	G3/8"	G1/2"
Ensured pressure resistance	1.5Mpa(15kgf/cm²)	1.5Mpa(15kgf/cm²)
Maximum supply pressure	1.0Mpa(10kgf/cm²)	1.0Mpa(10kgf/cm²)
Temperature ranges	-20℃ ~85℃	-20℃ ~85℃
Filter precision	5 μ m	5 μ m
Material	Aluminum alloy	Aluminum alloy
Flow capacity	2000L/min	2500L/min
Output pressure ranges	0.05Mpa~0.8Mpa(0.5~8kgf/ cm²)	0.05Mpa~0.8Mpa(0.5~8kgf/ cm²)
Valve type	With overflow	With overflow







SW-50B/60B

SW50BL (60BL)

Air filter regulator combines by filter and regulator , also named air preddure regulator-filter.

For filter part, it can filter dust,rust and condensate in the compressed air. The filter features new whirlwind blade design, with high water diversion efficiency.Inaddition, it is fitted with a water discharge device. The relief valve has a balanced-type piston pressure regulating structure

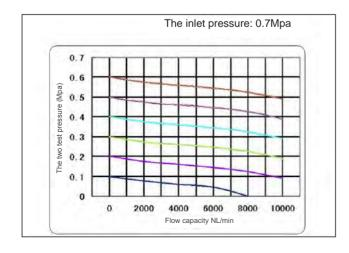
features with good stability , high precision and well sensitivity. Relief valve can adjust compressed air pressure to a setting pressure and to a steady. When system pressure is higher than setting pressure, the overflow air system can make pressure to stead again.

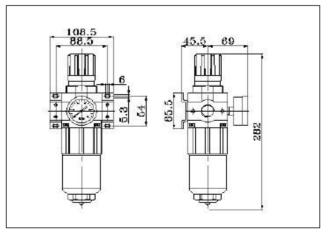
SW50BL/UW60BL is a type with lubricator.



TECHNIQUE PARAMETER

Model	SW-50B	SW-60B
Portsize	G3/4"	G1"
Ensured pressure resistance	1.5Mpa(15kgf/cm²)	1.5Mpa(15kgf/cm²)
Maximum supply pressure	1.0Mpa(10kgf/cm²)	1.0Mpa(10kgf/cm²)
Temperature ranges	-20℃ ~85℃	-20℃ ~85℃
Filter precision	5 μ m	5 μ m
Material	Aluminum alloy	Aluminum alloy
Flow capacity	7900L/min	8100L/min
Output pressure ranges	0.05Mpa~0.8Mpa(0.5~8kgf/ cm²)	0.05Mpa~0.8Mpa(0.5~8kgf/ cm²)
Valve type	With overflow	With overfiow







■ HEADQUARTERS

NO. 6-1, QINGNIAN RD., YANGMEI CITY, TAOYUAN COUNTY 326, TAIWAN TEL +886-3-4965066 FAX +886-3-4963526 E-MAIL: sales@jdv.com.tw







